ETRAC Trailer survey for San Mateo County and El Corte Madera Preserve Parking

Back ground

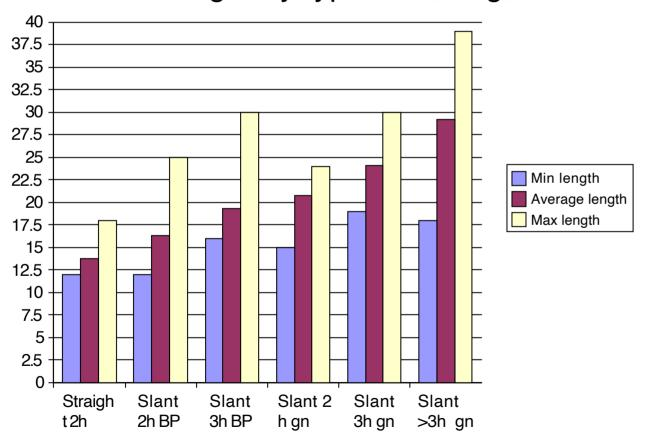
- MROSD is looking at creating a parking area at the Southern end of El Corte Madera Preserve
 - Potential for 60 parking spots for cars
 - Recommendation is to have allocation for up to 4 equestrian trailer/rig parking spots
 - Concern on Length of trailer expected to us facility due to ingress and space allocation

Trailer survey by ETRAC

>300 trailers logged

Length from bumper to trailer mount

Trailer length by type min, avg, max

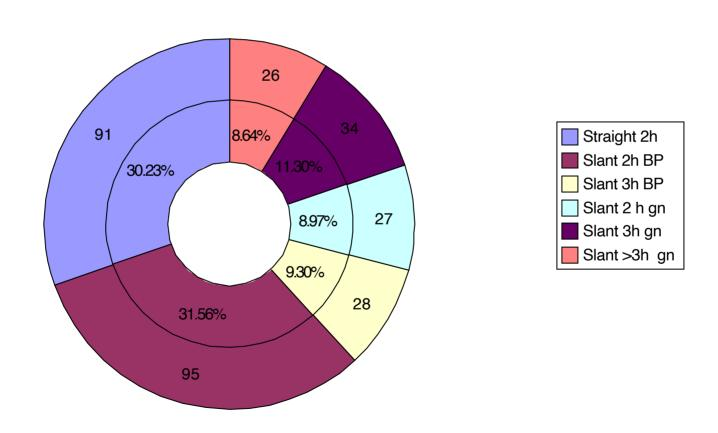


Avg length
of all
trailers 18.2 ft
Avg bp 16.4 ft
Avg gn 24.6 ft

Trailer survey by ETRAC

>300 trailers logged

Trailer count and % by type



Trailer summary

- 70% of trailers meet 16 ft avg. bumper pull length. Straight 2h-bp, Slant 2h-bumper pull and slant 2h-goose neck.
- 90% of trailers will meet 20 ft avg. bumperpull length This adds in 3 horse bumper pull and 3 horse goose neck trailers.

Recommendation to accommodate up to 20 Ft bumper pull equivelent trailers.

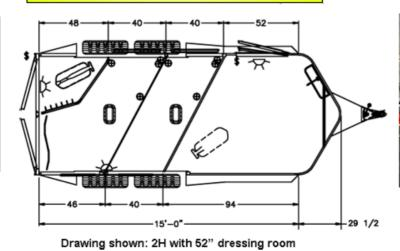
• 20 Ft. bumperpull length is equal to a 25 Ft. goose neck trailer Gooseneck trailer mount to ball location is approx. 5ft.

Requested Rig Area

10 ft from trailer

Area to tie horse adjacent to trailer either side

Area behind trailer for unloading 10 by 10 ft.



• 50 FT. By 20 ft wide space recommended

- 20 foot truck, 20 ft trailer, plus 10 ft unloading zone. Equates to 6 parking spots
- Request 10ft by trailer length to tie horses. Prefered over separate tie area and keeps horse dropings on controlled area
- Need area behind trailer to unload.
 Recommendation of 10ft. By 10ft area
- Preference is pull along slots end to end over parallel.
- Optional sign on 2 trailer slots "Equestrian parking or overflow" and Equestrian parking only on remaining 2



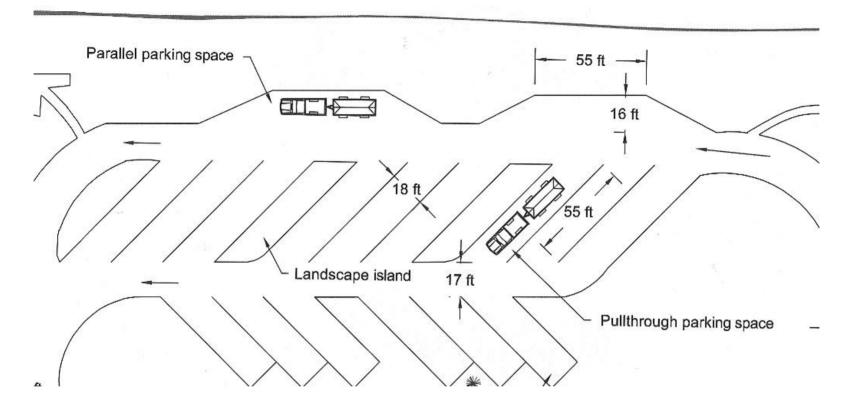
ETRAC, M Bushue

Additional documentation

Equestrian Design Guidebook for Trails, Trailheads, and Campgrounds

Published 2007 http://www.fs.fed.us/t-d/php/library_card.php? p_num=0723%202816 United States Department of Agriculture In cooperation **Equestrian Design Guidebook** with for Trails, Trailheads, Forest Service Technology & Development Program and Campgrounds U.S. Department of Transportation Federal Highway 2300 Recreation December 2007 0723-2816-MTDC Administration

Parking



Similar recommendations with length of space being 55ft and a slightly narrower space at 16-18 ft.

Recommendations for both parallel parking and pull- through

Questions